

Existing Upstand

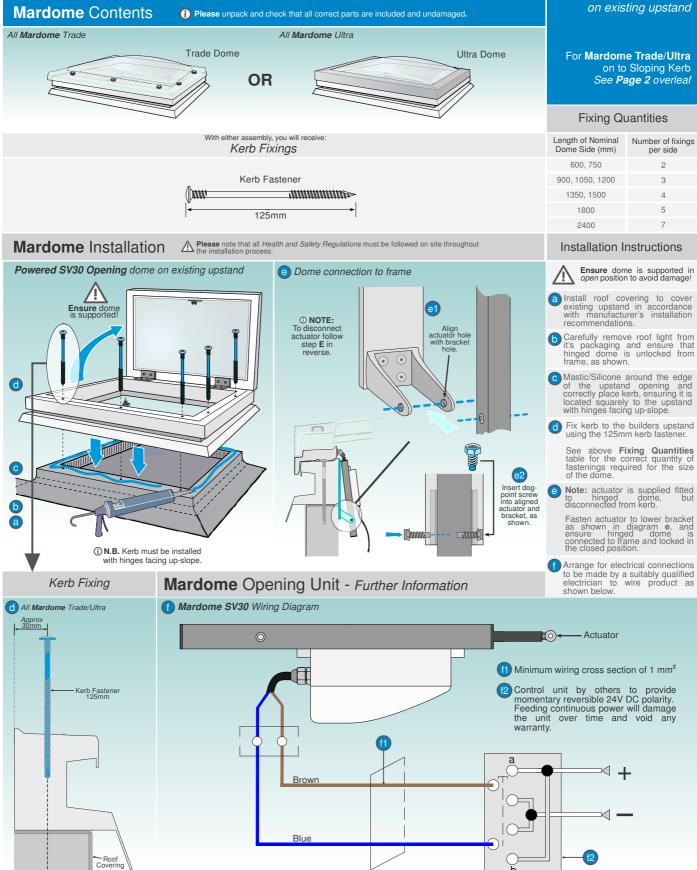
Nominal 75mm





II fixings supplied in packs of 5.)

Ī




() TECHNICAL SUPPORT: For any technical information/queries please contact your supplier.
Brett Martin Daylight Systems operates a policy of continuous product improvement, and reserves the right to alter specifications at any time without notice. Every effort has been taken to ensure all details contained in this document are correct at the time of going to press but this document should be used only as a guide and does not in any way form part of a contract or warranty. It is the customer's responsibility to ensure that the product is suitable for the actual conditions of use, which are beyond the control of Brett Martin Daylight Systems.



Mardome Contents

All Mardome Trade





Push along line as shown to lock. DO NOT push on soft area!

See above **Fixing Quantities** table for the correct quantity of fastenings required for the size of the dome.

**TB190** 

October 2013

**Mardome Trade/Ultra** 

**O N.B.** Length of side refers to the nominal dome size (equivalent to inside base of kerb foot).

C Install roof covering up to lip, to Instal roof covering up to lip, to stop under membrane clamp, ensuring it **does not** foul clamp. Install in accordance with manufacturer's installation recommendations.

Cock the membrane clamp down fully, as shown.

Arrange for electrical connections to be made by a suitably qualified electrician to wire product as shown below. e

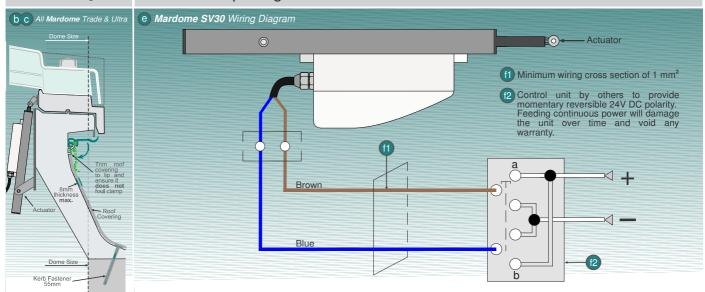
Kerb Fixing

G

a

() N.B. When fixing take care to avoid power cable!

Mardome Opening Unit - Further Information



If required, lightly torch roof covering

WARNING:

Never apply direct heat or naked flame to the roof light!

O TECHNICAL SUPPORT: For any technical information/queries please contact your supplier.
Irett Martin Daylight Systems operates a policy of continuous product improvement, and reserves the right to alter specifications at any time without notice. Every effort has been taken to ensure all details contained in this document are correct at the time of going to press but this document should be used only as a guide and does not in any way form part of a contract or warranty. It is the customer's responsibility to ensure that the product is suitable for the actual conditions of use, which are beyond the control of Brett Martin Daylight Systems. Brett Martin Davlight Systems operates a policy of continuous produ